mahindra





Aim to reach the peak of financial growth

# Mahindra Manulife **Aggressive Hybrid Fund**

(An open ended hybrid scheme investing predominantly in equity and equity related instruments)

August 31, 2024

# Why invest in this Scheme?



Balanced portfolio with growth focus



Security selection through robust process frameworks



Suitable for planning long term goals

# Scheme Positioning

- Tactical allocations across asset class adaptive to market cycles
- Higher equity allocation to companies with high growth potential from across market caps
- High emphasis on quality of debt securities through a robust credit risk appraisal process

# 12 Month Market Capitalization Trend (% to Equity Holdings)



As per the Market Capitalization data provided by AMFI (In line with the applicable SEBI guidelines)

# Top 5 Sectors of the scheme® (% to Net Assets)

Sector	MMAHF*	CRISIL Hybrid 35+65 Aggressive Index
Financial Services	21.42%	28.75%
Fast Moving Consumer Goods	9.30%	7.86%
Information Technology	8.61%	10.85%
Oil Gas & Consumable Fuels	7.79%	9.86%
Automobile And Auto Components	5.62%	7.43%

<sup>®</sup>For the equity portion \*Mahindra Manulife Aggressive Hybrid Fund

Data as on August 31, 2024

# Portfolio Information

Annualised Portfolio YTM*¹∧	7.61%²
Macaulay Duration^	4.37 years²
Modified Duration^	4.19 <sup>2</sup>
Residual Maturity^	7.49 years <sup>2</sup>
Portfolio Turnover Ratio (Last 1 year)	0.86
As on (Date)	August 31, 2024
Standard Deviation	10.56%
Beta	1.12
Sharpe Ratio#	0.98
Jenson's Alpha	0.2226

<sup>\*</sup>In case of semi annual YTM it will be annualised \*For debt component

#Risk-free rate assumed to be 6.80% (MIBOR as on 30-08-24) - Source: www.mmda.org

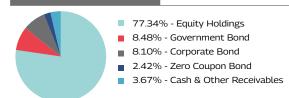
<sup>1</sup>Yield to maturity should not be construed as minimum return offered by the Scheme; <sup>2</sup>Calculated amount invested in debt securities (including accrued interest), deployment of funds in TREPS and Reve Repo and net receivable / payable.

Calculated for the period since inception till August 30, 2024. | Data Source: ICRA Analytics, Bloomberg | Data as on August 30, 2024 | N.A.: Net Assets

# Portfolio Update for the Month

- Key Overweight sectors/Industries include FMCG, Construction and Consumer Durables sector vs the Scheme's Benchmark
- Key Underweight sectors /Industries include Metals & Mining, Power and Finance vs the Scheme's Benchmark

# Asset Allocation (%)



Data as on August 31, 2024

# Top 10 Equity Holdings (as on August 31, 2024)

Security	% of Net Assets
HDFC Bank Limited	5.85%
ICICI Bank Limited	5.22%
Infosys Limited	4.29%
Reliance Industries Limited	4.11%
ITC Limited	2.93%
State Bank of India	2.84%
Larsen & Toubro Limited	2.70%
Axis Bank Limited	2.21%
Tata Consultancy Services Limited	2.19%
UltraTech Cement Limited	1.83%
Total	34.18%

# Top 5 Debt Holdings (as on August 31, 2024)

Security	% to Net Assets
7.1% GOI (MD 08/04/2034) (SOV)	3.09%
7.18% GOI (MD 24/07/2037) (SOV)	2.82%
Bharti Telecom Limited (CB)	1.69%
7.3% GOI (MD 19/06/2053) (SOV)	1.67%
Tata Motors Finance Limited (ZCB)	1.64%
Total	10.90%

CP - Commercial Paper, CD - Certificate of Deposit, CB - Corporate Bond, SOV- Sovereign

#### **Investment Objective:**

The Scheme seeks to generate long term capital appreciation and also income through investments in equity and equity related instruments and investments in debt and money market instruments. However, there can be no assurance that the investment objective of the Scheme will be achieved. The Scheme does not assure or guarantee any returns.

#### **Fund Manager:**

Ms. Fatema Pacha (Equity) | Total Experience: 18 years Experience in managing this fund: 3 years and 10 months (Managing since October 16, 2020)

Mr. Manish Lodha (Equity) | Total Experience: 23 years

Experience in managing this fund: 3 years and 8 months (Managing since December 21, 2020)

Mr. Rahul Pal (Debt) | Total Experience: 22 years

**Experience in managing this fund:** 5 years and 1 month (Managing

since July 19, 2019)

Mr. Amit Garg (Debt) | Total Experience: 19 years

Experience in managing this fund: 4 months (Managing since May

02, 2024)

Date of allotment: July 19, 2019

Benchmark: CRISIL Hybrid 35+65 Aggressive Index

**Option:** IDCW (IDCW Option will have IDCW Reinvestment (D) & IDCW Payout facility) and Growth (D) D-Default

Minimum Application Amount: Rs. 1,000/- and in multiples of Re. 1/-

thereafter

Monthly AAUM as on August 31, 2024 (Rs. in Cr.): 1,381.19

Monthly AUM as on August 31, 2024 (Rs. in Cr.): 1,432.17

Entry Load: Not applicable

Exit Load: 10% of the units allotted shall be redeemed without any exit load, on or before completion of 3 months from the date of allotment of Únits.

Minimum Weekly & Monthly SIP Amount: Rs 500 and in multiples of Re. 1/-

redemption in excess of the above limit shall be subject to the following exit load

- $\bullet$  An exit load of 1% is payable if Units are redeemed / switched-out on or before completion of 3 months from the date of allotment of Units;
- Nil If Units are redeemed / switched-out aftercompletion of 3 months from the date of allotment of Unit's

### Significant Portfolio changes of the Current Month

Fresh	Additions	Complete Exits	
Security		Security	
Bharat Petroleum Corporation Limited	-	Natco Pharma Limited	-
Multi Commodity Exchange of India Limited	-	Ratnamani Metals & Tubes Limited	-
Ola Electric Mobility Ltd		-	

Note: The companies/stock(s) referred above are only for the purpose of disclosure of significant portfolio changes during the month and should not be construed as recommendation to buy/sell/ hold. The fund manager may or may not choose to hold these companies/stocks, from time to time investors are requested to consult their financial, tax and other advisors before taking any investment decision(s). Data as on August 31, 2024

### Scheme Performance (as on August 30, 2024)

Mahindra Manulife Aggressive		CAGR R	eturns (%)		Value of Investment of ₹ 10,000*				NAV / Index Value	
Hybrid Fund	1 Year	3 Years	5 Years	Since Inception	1 Year (₹)	3 Years (₹)	5 Years (₹)	Since Inception	(as on August 30, 2024)	
Regular Plan - Growth Option	37.30	17.89	21.60	21.31	13,730	16,382	26,612	26,886	26.8863	
CRISIL Hybrid 35+65 Aggressive Index^	28.39	13.85	17.00	16.20	12,839	14,755	21,940	21,569	20,428.91	
Nifty 50 TRI^^	32.64	15.17	19.37	18.15	13,264	15,274	24,262	23,494	37,461.73	

ABenchmark AAdditional Benchmark. CAGR - Compounded Annual Growth Rate. Inception/Allotment date: 19-Jul-19. Past performance may or may not be sustained in future and should not be used as a basis of comparison with other investments. Since inception returns of the scheme is calculated on face value of Rs. 10 invested at inception. The performance details provided above are of Growth Option under Regular Plan. Different Plans ie Regular Plan and Direct Plan under the scheme has different expense structure. \*Based on standard investment of Rs. 10,000 made at the beginning of the relevant period. Ms. Fatema Pacha is managing this scheme since October 16, 2020. Mr. Manish Lodha is managing this fund since December 21, 2020. Mr. Amit Garg is managing the scheme since May 02, 2024.

## SIP Performance (as on August 30, 2024)

SIP Investment	Total Amount Invested (₹)	Regula	Regular Plan CRISIL Hybrid 35+65 Aggressive Nifty 50 TRI^^ Index^			O TRI^^	
Period		Market Value (₹)	CAGR Returns (%)			Market Value (₹)	CAGR Returns (%)
1 Year	1,20,000	1,45,574	41.91	1,38,237	29.45	1,41,155	34.36
3 Years	3,60,000	5,22,799	25.82	4,78,626	19.42	4,94,043	21.70
3 Years	6,00,000	10,81,337	23.80	9,47,670	18.35	10,23,422	21.52
Since Inception	610,000	11.08.346	23.70	969771	18.29	1047.826	21.42

^Benchmark ^^Additional Benchmark. CAGR - Compounded Annual Growth Rate. Inception/Allotment date: 19-Jul-19. Past performance may or may not be sustained in future and should not be used as a basis of comparison with other investments. Returns greater than 1 year period are compounded annualized. For SIP returns, monthly investment of equal amounts invested on the 1st business day of every month has been considered. CAGR Returns (%) are computed after accounting for the cash flow by using the XIRR method (investment internal rate of return).

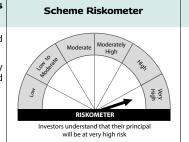
# Distributed by:

**Disclaimer:** Readers of this material should rely on information / data arising out of their own investigations and advised to seek independent professional advice and arrive at an informed decision before making any investments. Neither Mahindra Manulife Investment Management Private Limited nor Mahindra Manulife Trustee Private Limited, its directors or associates shall be liable for any damages that may arise from the use of the information contained herein.

Get in Touch: Unit No. 204, 2nd Floor, Amiti Building, Piramal Agastya Corporate Park, LBS Road, Kamani Junction, Kurla (W), Mumbai - 400 070.

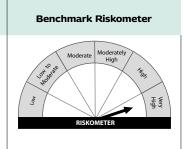
Phone: +91-22-66327900, Fax: +91-22-66327932 Toll Free No.: 1800 419 6244 Website: www.mahindramanulife.com

Scheme Name	This Product is Suitable for investors who are seeking**
Mahindra Manulife Aggressive Hybrid	Long term capital appreciation and generation of income;
Fund	<ul> <li>Investment in equity and equity related instruments and debt and money market instruments.</li> </ul>



**Benchmark CRISIL** Hvbrid 35+65 Aggressive Index

Scheme



<sup>\*\*</sup>Investors should consult their financial advisers if in doubt about whether the product is suitable for them.

Scheme Name	Scheme	Fund Manager(s)	Managing	CAGR Returns (%)		
	Inception Date		since	1 yr 3 yrs 5		
Mahindra Manulife ELSS Tax Saver Fund - Reg - Growth	18-Oct-16	Ms. Fatema Pacha	16-Oct-20	32.90	16.83	22.00
		Mr. Manish Lodha	21-Dec-20	32.90	10.05	22.00
Nifty 500 TRI^				41.58	18.95	22.70
Mahindra Manulife Multi Cap Fund - Reg - Growth	11-May-17	Mr. Manish Lodha	21-Dec-20	45.88	23.26	28.6
		Ms. Fatema Pacha	16-Oct-20			
Nifty 500 Multicap 50:25:25 TRI^				44.95	22.10	26.3
Mahindra Manulife Consumption Fund - Reg - Growth	13-Nov-18	Mr. Abhinav Khandelwal	1-Apr-22	45.07	21.47	20.9
Nigoria dia Canananatian TDIA		Ms. Fatema Pacha	21-Dec-20	47.04	24.70	22.2
Nifty India Consumption TRI^  Mahindra Manulife Mid Cap Fund - Reg - Growth	30-Jan-18	Mr. Abhinav Khandelwal	1-Feb-22	47.01	21.78	22.2
Maninura Manutire Mid Cap Fund - Reg - Growth	30-Jan-10	Mr. Manish Lodha	21-Dec-20	55.58	28.31	31.5
Nifty Midcap 150 TRI^		Mil. Manish Louna	21-Dec-20	50.08	27.88	31.8
Mahindra Manulife Equity Savings Fund - Reg - Growth	01-Feb-17	Mr. Manish Lodha (Equity Portion)	21-Dec-20	30.00	27.00	31.0
namidia mandire Equity Savings Fand Reg. Growth	0110017	Mr. Renjith Sivaram (Equity Portion)	03-Jul-23			
		Mr. Rahul Pal (Debt Portion)	05-Jul-23 05-Jan-24	16.96	9.46	12.4
		, ,				
		Mr. Pranav Patel#	Since inception			
Nifty Equity Savings Index^				16.28	9.27	10.9
Mahindra Manulife Large Cap Fund - Reg - Growth	15-Mar-19	Ms. Fatema Pacha	21-Dec-20	38.21	16.09	19.5
		Mr. Abhinav Khandelwal	1-Mar-22			
Nifty 100 TRI^				38.29	16.10	19.9
Mahindra Manulife Large & Mid Cap Fund - Reg - Growth	30-Dec-19	Mr. Manish Lodha	21-Dec-20	40.78	21.17	_
		Mr. Abhinav Khandelwal	1-Feb-22			
NIFTY Large Midcap 250 TRI^	211 22		4.4.00	44.18	21.99	-
Mahindra Manulife Arbitrage Fund - Reg - Growth	24-Aug-20	Mr. Abhinav Khandelwal (Equity Portion)	1-Apr-22			
		Mr. Manish Lodha (Equity Portion)	21-Dec-20	6.17	4.61	-
		Mr. Rahul Pal (Debt Portion)	Since inception			
Nifty 50 Arbitrage Index^		(= = = = ,		7.66	6.01	-
Mahindra Manulife Focused Fund - Reg - Growth	17-Nov-20	Mr. Krishna Sanghavi	Since inception			
-		Ms. Fatema Pacha	21-Dec-20	53.88	23.79	-
Nifty 500 Index TRI^				41.58	18.95	-
Mahindra Manulife Flexi Cap Fund - Reg - Growth	23-Aug-21	Ms. Fatema Pacha	Since inception	26.22	1022	
		Mr. Manish Lodha		36.33	18.22	-
Nifty 500 TRI^				41.58	18.95	-
Mahindra Manulife Liquid Fund - Reg - Growth	04-Jul-16	Mr Rahul Pal	Since inception	7.32	5.98	5.26
		Mr. Amit Garg	08-Jun-20	7.52	5.90	3.20
CRISIL Liquid Debt A-I Index^				7.32	6.06	5.31
Mahindra Manulife Low Duration Fund - Reg - Growth	15-Feb-17	Mr Rahul Pal	Since inception	6.89	5.33	5.37
CRISIL Low Duration Debt A-I Index^				7.49	6.02	6.04
Mahindra Manulife Ultra Short Duration Fund - Reg - Growth	17-Oct-19	Mr Rahul Pal	Since inception	7.11	5.71	_
		Mr. Amit Garg	08-Jun-20		65.	
CRISIL Ultra Short Duration Debt A-I Index^	22 7.4 40	Mr. Delevil Del	Cinna is	7.57	6.24	-
Mahindra Manulife Overnight Fund - Reg - Growth	23-Jul-19	Mr Rahul Pal	Since inception	6.68	5.56	4.72
CRISII Liquid Overnight IndevA		Mr. Amit Garg	08-Jun-20	6.83	5.72	4.87
CRISIL Liquid Overnight Index^	20-Aug-18	Mr. Rahul Pal	Since inception	8.07	4.48	4.87
Mahindra Manulife Dynamic Rond Fund - Deg - Growth	20-Aug-10	ı II. Nanut Fat	Since inception	8.39	5.61	6.82
				0.55	J.O1	0.02
CRISIL Dynamic Bond A-III Index^		Mr Rahul Dal	Since incention			
CRISIL Dynamic Bond A-III Index^	23-Feb-21	Mr. Rahul Pal	Since inception	7.35	5.07	-
CRISIL Dynamic Bond A-III Index^ 4Ahindra Manulife Short Duration Fund - Reg - Growth		Mr. Rahul Pal Mr. Pranav Patel#	Since inception 05-Jan-24			-
CRISIL Dynamic Bond A-III Index^  Mahindra Manulife Short Duration Fund - Reg - Growth  CRISIL Short Duration Debt A-II Index^	23-Feb-21	Mr. Pranav Patel*		7.35 7.65	5.07 5.63	-
CRISIL Dynamic Bond A-III Index^  Mahindra Manulife Short Duration Fund - Reg - Growth  CRISIL Short Duration Debt A-II Index^  Mahindra Manulife Balanced Advantage Fund - Reg -		Mr. Pranav Patel*  Ms. Fatema Pacha (Equity Portion)	05-Jan-24	7.65		-
CRISIL Dynamic Bond A-III Index^  Mahindra Manulife Short Duration Fund - Reg - Growth  CRISIL Short Duration Debt A-II Index^  Mahindra Manulife Balanced Advantage Fund - Reg -	23-Feb-21	Mr. Pranav Patel*				-
CRISIL Dynamic Bond A-III Index^  Mahindra Manulife Short Duration Fund - Reg - Growth  CRISIL Short Duration Debt A-II Index^  Mahindra Manulife Balanced Advantage Fund - Reg -	23-Feb-21	Mr. Pranav Patel*  Ms. Fatema Pacha (Equity Portion)	05-Jan-24	7.65		-
Mahindra Manulife Dynamic Bond Fund - Reg - Growth CRISIL Dynamic Bond A-III Index^ Mahindra Manulife Short Duration Fund - Reg - Growth CRISIL Short Duration Debt A-II Index^ Mahindra Manulife Balanced Advantage Fund - Reg - Growth  Nifty 50 Hybrid Composite Debt 50: 50 Index^	23-Feb-21	Mr. Pranav Patel*  Ms. Fatema Pacha (Equity Portion)  Mr. Manish Lodha (Equity Portion)	05-Jan-24	7.65		-
CRISIL Dynamic Bond A-III Index^ Mahindra Manulife Short Duration Fund - Reg - Growth  CRISIL Short Duration Debt A-II Index^ Mahindra Manulife Balanced Advantage Fund - Reg - Growth  Nifty 50 Hybrid Composite Debt 50: 50 Index^	23-Feb-21 30-Dec-21	Mr. Pranav Patel*  Ms. Fatema Pacha (Equity Portion)  Mr. Manish Lodha (Equity Portion)  Mr. Rahul Pal (Debt Portion)	05-Jan-24 Since inception	7.65 27.26	5.63	-
CRISIL Dynamic Bond A-III Index^ Mahindra Manulife Short Duration Fund - Reg - Growth  CRISIL Short Duration Debt A-II Index^  Mahindra Manulife Balanced Advantage Fund - Reg - Growth	23-Feb-21	Mr. Pranav Patel*  Ms. Fatema Pacha (Equity Portion)  Mr. Manish Lodha (Equity Portion)	05-Jan-24	7.65 27.26	5.63	-

<sup>^</sup>Benchmark CAGR - Compounded Annual Growth Rate. \*Dedicated Fund Manager for Overseas Investments.

Past performance may or may not be sustained in future and should not be used as a basis of comparison with other investments. The performance details provided above are of Growth Option under Regular Plan. Different Plans i.e. Regular Plan and Direct Plan under the scheme has different expense structure. Mr. Rahul Pal manages 11 schemes, Ms. Fatema Pacha manages 8 schemes, Mr. Manish Lodha manages 10 schemes each of Mahindra Manulife Mutual Fund and Mr. Amit Garg is managing 5 schemes of Mahindra Manulife Mutual Fund. The performance data for the schemes which have not completed one year has not been provided. Performance as on August 30, 2024

Note: As August 31, 2024 was a non - business day, the schemes returns disclosed are as on August 30,2024, except for Mahindra Manulife Liquid Fund and Mahindra Manulife Overnight Fund which is as of August 31, 2024.

**Disclaimer:** Readers of this material should rely on information / data arising out of their own investigations and advised to seek independent professional advice and arrive at an informed decision before making any investments. Neither Mahindra Manulife Investment Management Private Limited nor Mahindra Manulife Trustee Private Limited, its directors or associates shall be liable for any damages that may arise from the use of the information contained herein.

**Get in Touch:** Unit No. 204, 2nd Floor, Amiti Building, Piramal Agastya Corporate Park, LBS Road, Kamani Junction, Kurla (W), Mumbai - 400 070. Phone: +91-22-66327900, Fax: +91-22-66327932, Toll Free No.: 1800 419 6244 Website: www.mahindramanulife.com